Dimensions 58'4" x 42'3 (17.80m x 12.90m) Approximate Floor Area 2445.66 sq. ft. (227.21 sq. m)

Burdett Lobby

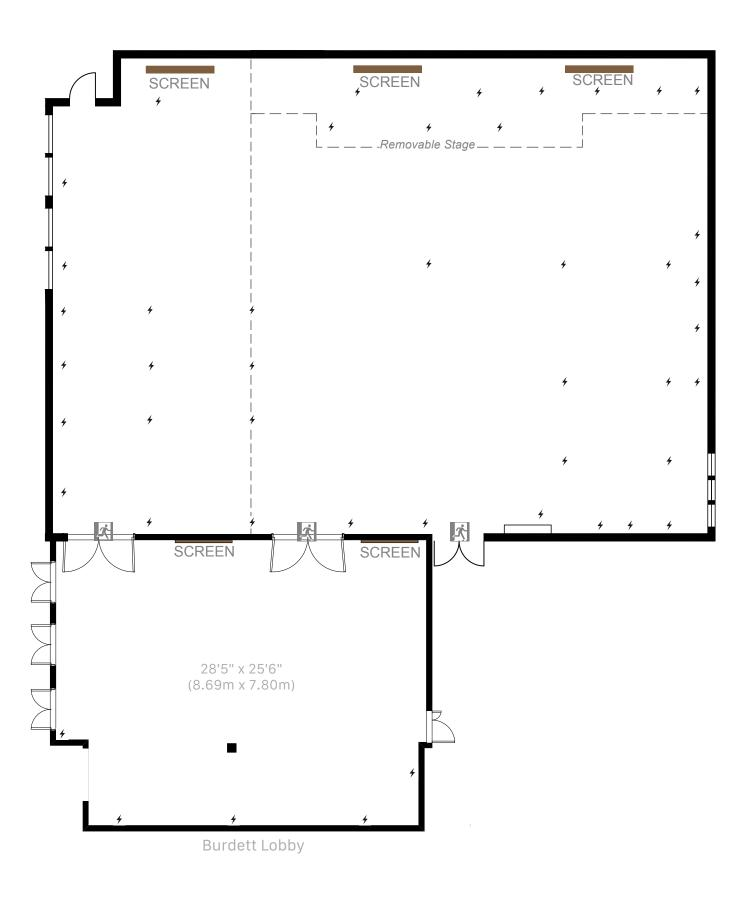
Dimensions 28'5" x 25'6" (8.69m x 7.80m) Approximate Floor Area 775 sq. ft. (72 sq. m)

<u>KEY</u>

Lecturn

Power





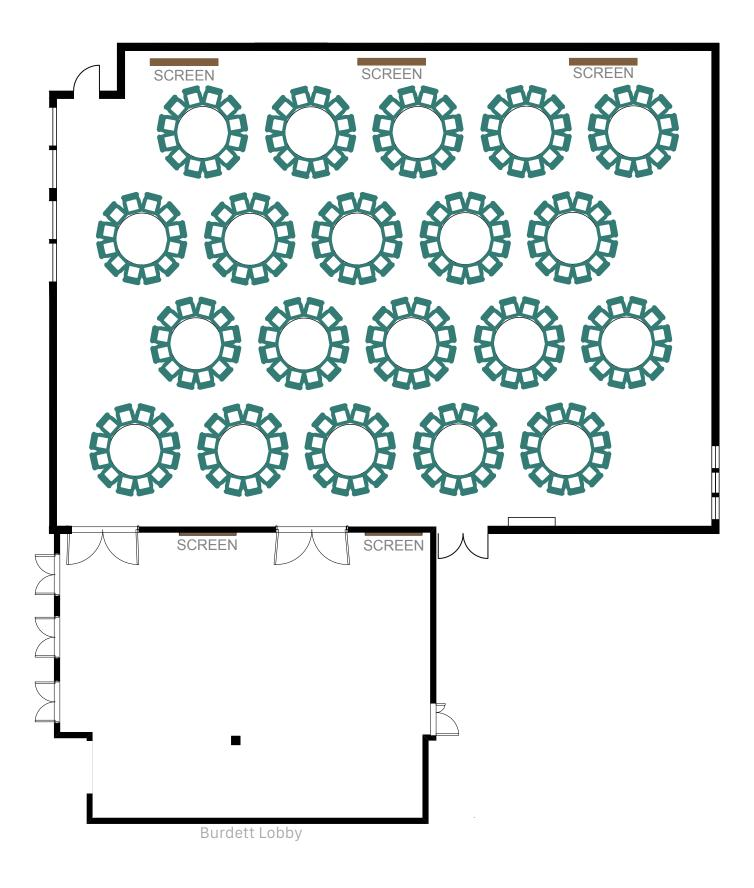
Dimensions 58'4" x 42'3 (17.80m x 12.90m) Approximate Floor Area 2445.66 sq. ft. (227.21 sq. m)

Burdett Lobby

Dimensions 28'5" x 25'6" (8.69m x 7.80m) Approximate Floor Area 775 sq. ft. (72 sq. m)



Dinner Capacity - 240



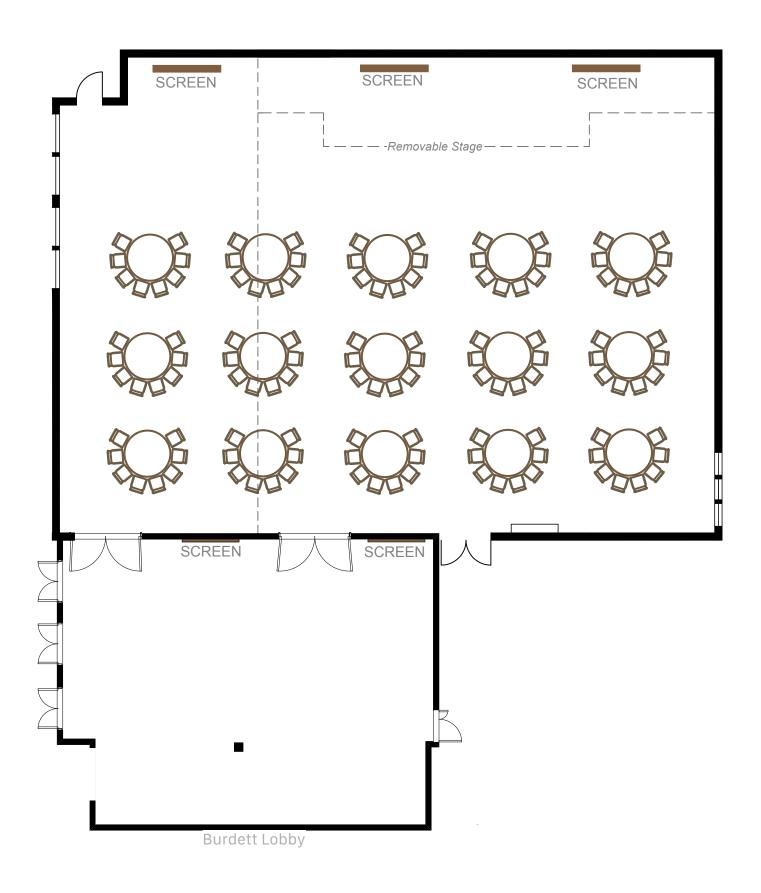
Dimensions 58'4" x 42'3 (17.80m x 12.90m) Approximate Floor Area 2445.66 sq. ft. (227.21 sq. m)

Burdett Lobby

Dimensions
28'5" x 25'6" (8.69m x 7.80m)
Approximate Floor Area
775 sq. ft. (72 sq. m)



<u>Cabaret</u> Capacity - 120



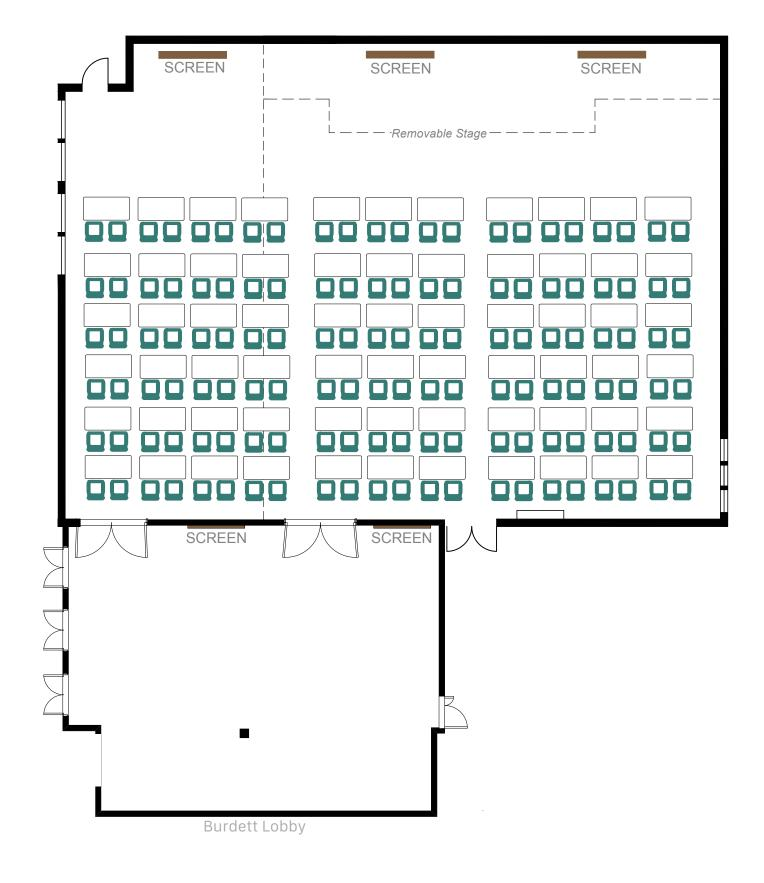
Dimensions 58'4" x 42'3 (17.80m x 12.90m) Approximate Floor Area 2445.66 sq. ft. (227.21 sq. m)

Burdett Lobby

Dimensions 28'5" x 25'6" (8.69m x 7.80m) Approximate Floor Area 775 sq. ft. (72 sq. m)



<u>Classroom</u> Capacity - 132



Dimensions 58'4" x 42'3 (17.80m x 12.90m) Approximate Floor Area 2445.66 sq. ft. (227.21 sq.

Burdett Lobby

Dimensions
28'5" x 25'6" (8.69m x 7.80m)
Approximate Floor Area
775 sq. ft. (72 sq. m)



Reception
Capacity - 300



Dimensions 58'4" x 42'3 (17.80m x 12.90m) Approximate Floor Area 2445.66 sq. ft. (227.21 sq.

Burdett Lobby

Dimensions
28'5" x 25'6" (8.69m x 7.80m)
Approximate Floor Area
775 sq. ft. (72 sq. m)



Theatre
Capacity - 280

